

# A GOOD BUY AT ANY PRICE

#### TOPS:

High pressure laminate on 3/4" plywood core with backer sheet and 29" high. Edges bullnosed sealed and hot lacquer finished. Available in WA-Walnut, OK-Light Oak, TK-Teak, FM-Fusion Maple, and I0-Gray Nebula.

# **FOLDING MECHANISM:**

11-gauge steel with reliable gravity-type locking ring.

### LEGS:

Supportive 29" high x 1" diameter 16-gauge steel tubing with Black painted finish. (Note: Gray Nebula tops have gray molding and legs.)

#### SHAPES AND SIZES

	J.L.				
Model No.	Top Size	Shape	Model No.	Top Size	Shape
111872	18" x 72"	Rectangle	113060	30" x 60"	Rectangle
111896	18" x 96"	Rectangle	113072	30" x 72"	Rectangle
112448	24" x 48"	Rectangle	113096	30" x 96"	Rectangle
112460	24" x 60"	Rectangle	113672	36" x 72"	Rectangle
112472	24" x 72"	Rectangle	113696	36" x 96"	Rectangle
112496	24" x 96"	Rectangle	1148CR	48" Diameter	Circle
113048	30" x 48"	Rectangle	1160CR	60" Diameter	Circle

















Maple



# A primary school requirement... now available in primary colors

### TOPS:

45 lb. ¾" density particle board with mar-resistant high pressure laminate surface in your choice of Red (Suffix "RD"), Yellow (suffix "YL"), White (suffix "WH"), Green (suffix "GR") or Blue (suffix "BL") with 16 gauge Black apron and Black wall-saving vinyl bumper molding.



### **FOLDING MECHANISM:**

11 gauge steel with reliable gravity-type locking ring.

Rectangular

Rectangular

### LEGS:

Supportive 29"Hx1"dia. 16 gauge steel tubing with Black painted finish.

# **SHAPES AND SIZES:**

121860	18" x 60"	Rectangular	123060	30" x 60"	Rectangular	1242CR	42" Circle
121872	18" x 72"	Rectangular	123072	30" x 72"	Rectangular	1248CR	48" Circle
121896	18" x 96"	Rectangular	123672	36" x 72"	Rectangular	1260CR	60" Circle
122448	24" x 48"	Rectangular	123696	36" x 96"	Rectangular		
122460	24" x 60"	Rectangular					

#### **OPTIONS:**

**122472** 24" x 72"

**122496** 24" x 60"

Adjustable tubular legs in standard 23"-34.75"H (suffix "EB") and low range 18.5"-28.25"H (suffix "CB").



















# **EXPANDABLE WORKSPACE - MORE SIZES FOR MORE USES**

### TOPS:

3/4" thick, 45 lb. density particle board with mar-resistant high pressure laminate surface in your choice of WA-Walnut, OK-Light Oak, TK-Teak, WB-Birch and 10-Gray Nebula with 1-3/4" 16-gauge brown apron and black T-mold bullnose edge.

# **FOLDING MECHANISM:**

11-gauge steel with reliable gravity-type locking ring.

#### LEGS

Supportive 29" high x 1" diameter 16-gauge steel tubing with Mocha brown painted finish. (Note: Gray tops have gray molding and legs.)


# SHAPES AND SIZES

SHALES AND SIZES			2HALE2 WIND 21SE2		
Model No.	Top Size	Shape	Model No.	Top Size	Shape
121860	18"x60"	Rectangle	123060	30"x60"	Rectangle
121872	18"x72"	Rectangle	123072	30"x72"	Rectangle
121896	18"x96"	Rectangle	123096	30"x96"	Rectangle
122448	24"x48"	Rectangle	123672	36"x72"	Rectangle
122460	24"x60"	Rectangle	123696	36"x96"	Rectangle
122472	24"x72"	Rectangle	1248CR	48" diameter	Circle
122496	24"x96"	Rectangle	1260CR	60" diameter	Circle
123048	30"x48"	Rectangle			

## **OPTIONS:**

Adjustable tubular legs in standard 23"-30" high (suffix "EA") and low range 18"-24" high (suffix "CA").





# Great Value in a sturdy, reliable plywood table for the long haul

### TOPS

High-pressure laminate on 3/4" thick premium quality solid plywood core, with vinyl "T" mold edge, and backer sheet for balanced construction.. Available in WA-Walnut, OK-Light Oak, TK-Teak, WB-Birch and 10-Grev Nebula.

#### **FOLDING MECHANISM**

11-gauge steel with reliable gravity type locking ring for security and safety.

## **LEGS**

Frames and legs are Mocha Brown on all wood-grain colors. Grey Nebula tops have grey "T" Molding, frames and legs. Standard fixed height legs produce a finished table height of 29.5".

### SHAPES AND SIZES

SHAF	ES	AND	SIZES
------	----	-----	-------


Model No.	Top Size	Shape	Model No.	Top Size	Shape	
131860	18" x 60"	Rectangle	133060	30" x 60"	Rectangle	
131872	18" x 72"	Rectangle	133072	30" x 72"	Rectangle	
131896	18" x 96"	Rectangle	133096	30" x 96"	Rectangle	
132448	24" x 48"	Rectangle	133672	36" x 72"	Rectangle	
132460	24" x 60"	Rectangle	133696	36" x 96"	Rectangle	
132472	24" x 72"	Rectangle	1348CR	48" diameter	Circle	
132496	24" x 96"	Rectangle	1360CR	60" diameter	Circle	
133048	30" x 48"	Rectangle				

### **OPTIONS**

Adjustable height legs are available:

High range (HR) - 23" to 34.25" - not available on 18" and 24" wide tables Low range (LR) - 18.5" to 28.25"





# The only thing budget about this science table is the price

# TOPS:

Standard with 1-1/8" solid resonized core 45 lb. density particleboard and chemical resistant high pressure laminate surface. Features include no-snag, wall saving, high impact black vinyl bumper molding and safety rounded corners. Gator Ply backer sheet adds moisture resistance.

### APRONS:

3" wide, double flange, heavy 16 gauge steel channel. The apron offers superior strength and adds a finer furniture look to this table.

### LEGS:

Black enameled square 1-1/4" heavy 16 gauge steel tubing.

### **GLIDES:**

Four adjustable 1-1/4" diameter glides for easy, safe leveling.

### SIZES:

802448BA	24" x 48" Rectangular	803060BA	30" x 60" Rectangular
802454BA	24" x 54" Rectangular	803072BA	30" x 72" Rectangular
802460BA	24" x 60" Rectangular	804260BA	42" x 60" Rectangular
802472BA	24" x 72" Rectangular	804272BA	42" x 72" Rectangular





# A STURDY, ATTRACTIVE TABLE FOR ANY TASK

### **TOPS**

1-1/8" thick high-pressure laminate top, available in WA-Walnut, OK,Light Oak, and DG-Gray. Resists stains and scratches. Self-edge is standard, vinyl bumper molding available. 3" 16-gauge apron, available in black, putty, or gray, adds extra stability and strength. Corner brackets are attached to unitized apron. Apron tables come with adjustable steel base glides.

# **LEGS**

1-1/4" square steel chromed legs are attached to the steel corner brackets with dual 5/16" steel bolts for superior strength, stability, and easy assembly.

### HEIGHT

Standard table height is 29-1/2". Up to 35-1/2" available.

# SHAPES AND SIZES

Model No.	Top Size	Shape	
801848	18" x 48"	Rectangle	
801860	18" x 60"	Rectangle	
801872	18" x 72"	Rectangle	
802040	20" x 40"	Rectangle	
802060	20" x 60"	Rectangle	
802436	24" x 36"	Rectangle	
802448	24" x 48"	Rectangle	
802460	24" x 60"	Rectangle	
803636	36" x 36"	Square	
804242	42" x 43"	Square	
804848	48" x 48"	Square	

# **SHAPES AND SIZES**

Model No.	Top Size	Shape
803048	30" x 48"	Rectangle
803060	30" x 60"	Rectangle
803072	30" x 72"	Rectangle
803096	30" x 96"	Rectangle
803672	36" x 72"	Rectangle
803696	36" x 96"	Rectangle
8036CR	36" diameter	Circle
8042CR	42" diameter	Circle
8048CR	48" diameter	Circle
8060CR	60" diameter	Circle



Walnut



Lt. Oak



Grey Nebula





# Modern, stylish and built to last in any classroom

TOPS: 45 lb. density, 1-1/8" thick particleboard, sealed with a laminate backer sheet for balanced construction. Decorative stain and scratch resistant high-pressure laminate surfaces, and vinyl T-molding in 10 popular colors.

LEGS: 21st century design, heavy gauge tubular steel, available in low range, adjustable from 15" to 25" (suffix "L-22AR") or standard range, adjustable from 26" to 35" (suffix"L-20AR"). Both ranges come with black or platinum upper

legs, chrome lower leg inserts and locking adjustable glides.



# Shapes and Sizes

MODEL NO.	SIZE	MODEL NO.	SIZE	MODEL NO.	SIZE
F62436/L-20AR	24x36	F64260/L-20AR	42x60	F63636/L-20AR	36X36 Square
F62448/L-20AR	24x48	F636CR/L-20AR	36" Round	F64242/L-20AR	42X42 Square
F62460/L-20AR	24x60	F642CR/L-20AR	42" Round	F64848/L-20AR	48X48 Square
F63048/L-20AR	30x48	F648CR/L-20AR	48" Round	F648HR/L-20AR	48" Half Round
F63060/L-20AR	30x60	F660CR/L-20AR	60" Round	F624TP/L-20AR	24X24X48 Trapezoid
F63072/L-20AR	30x72	F6372K/L-20AR	36X72 Kidney	F630TP/L-20AR	30X30X60 Trapezoid
F63672/L-20AR	36x72	F6472K/L-20AR	48X72 Kidney	F660FL/L-20AR	60" Flower
F63040PIE/L-20AR	30x40	F63550PIE/L-20AR	35X50	F6666H/L-20AR	60x66 Horseshoe

# Options:













Teak





Navy

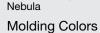


Green



White







Grey





Red



Walnut



**Purple** 



















# **COLLABORATIVE WORK AND PLAY FOR THE EARLY LEARNING CLASSROOM**

YOUR CLASSROOM WILL COME ALIVE WITH THESE WONDERFUL A+ COLLABORATION STATIONS™. CHILDREN ARE ALWAYS EXCITED ABOUT WORKING IN SMALL GROUP SETTINGS WHERE THEY CAN SEE AND BE SEEN.

- WHEN SEATED FACING THE CENTER OF THE TABLE THE CHILDREN CAN PARTICIPATE COLLABORATIVELY ON GROUP PROJECTS LIKE PUZZLES OR BOARD GAMES.
- SEATED FACING THEIR INDIVIDUAL WORK-AREAS, THEY CAN INDEPENDENTLY CONCENTRATE ON READING, DRAWING OR WORKING WITH MANIPULATIVES.

### TOPS:

47 lb. density, 1-1/8" thick particleboard, sealed with a laminate backer sheet for balanced construction. Decorative, stain and scratch resistant high-pressure laminate surfaces in fun, bright A+ colors – Lt. Oak, Fusion Maple, Walnut, Teak, Grey Nebula, Blue, Red, Green and Yellow

#### **LEGS**:

Strong and dependable tapered heavy gauge tubular steel, available in low range, adjustable from 15" to 24.5" (suffix "L2200") or standard range, adjustable from 20.5" to 29.5" (suffix "L2000"). Both ranges come with black upper legs and chrome lower leg inserts.

# **SHAPES AND SIZES:**

51 17 ti 25 7 ti 15 512251				
MODEL NO.	APPROX. SIZE	SHAPE	COLOR	SEATS
CS6060	60"X60"	A+	Assorted	4
OPTIONS:  • Bookboxes • Four Chairs	Lt. Oak	Walnut Fus	ion Maple Teal	Grey Nebula
Allied	Blue	Red (	Green Yellov	V







# **Science/Biology Tables**

We've made a science out of building superior-quality tables



# We've made a science out of building superior-quality tables

# **Aprons and Legs**

Solid hardwood aprons on all Allied science tables are 3/4" x 5". Solid hardwood legs are 2-1/4" square. All solid hardwood surfaces are coated with a tough, environmentally friendly water-based non-toxic clear lacquer. Each leg is factory fitted with a black vinyl boot to protect the legs from damage or abuse.

# **Top to Frame Attachment System**

Factory installation of the work-surfaces to the frames is a hallmark for all Allied science tables so that proper alignment and consistently strong and secure bonds are assured.

# **Leg Attachment System**


Each Allied science/bio leg is secured to the apron frame with two (2) 5/16" diameter steel hanger bolts offering the utmost in strength and wobble-free durability. Bolts extend through heavy gauge steel corner brackets for the ultimate in security. Not all manufacturers use two bolts per leg, resulting in less than satisfactory performance in the classroom.







# **Top Choices**



Chemsurf™ - 1-1/8" thick particleboard with Chemsurf™ high-pressure chemical resistant laminate that offers moderate chemical resistance yet meets the needs of most school science labs. Surrounded by premium quality black vinyl T-molding for edge protection and backed with a phenolic backer sheet to prevent moisture intrusion.

**EnduraEdge™** - extremely durable, specially formulated polyurethane/polyurea coated edge system which completely seals the table edge against liquid, chemical or bacterial intrusion. Chemsurf™ high-pressure laminate top surface and phenolic backer sheet.

**Solid Phenolic Resin-** ¾" thick solid phenolic resin top offering superior chemical resistance in a homogeneous material that stands up well to most caustic chemicals used in advanced science labs and classrooms.

**Solid Epoxy Resin** – 1" thick solid epoxy resin material is the ultimate in chemical resistance for the most demanding science labs and classrooms. Being impervious to all chemicals and liquids, it is used in professional labs and higher education classrooms.

Black High-Pressure Laminate - the look of a science table with limited chemical resistance

# **Standards & Options**

# Allied is ready to supply Solid Hardwood Science tables with the options you need.







Chemsurf<sup>™</sup>
EnduraEdge<sup>™</sup>
Solid Phenolic Resin
Solid Epoxy Resin

















# Welded steel frame science tables for the utmost in strength and durability

When it comes to building science tables that are made to last for years of heavy use, the Allied welded frame UF science tables are designed to never fail and look great for years. Constructed of heavy 16 gauge, 1-¼" square steel tubing, with fully welded corners and coated in the finest chip and scratch resistant powder coatings, these tables offer exceptional value.

To meet the needs of virtually any classroom size and layout, a variety of top materials is available, and they can be manufactured to your exact specifications. The UF Series tables come in both adjustable and fixed height versions. Standard adjustable glides allow for easy leveling on any floor.

Modern science tops come in a myriad of colors. Wilsonart™ Chemsurf™ high-pressure laminate is available in many colors and patterns, so you may even be able to color coordinate your science tables with your casework for a true designer look. Also, the latest solid material manufacturing technology allows for solid epoxy resin color selections that can bring your science classroom into the 21st century.

Solid Epoxy Color Choices

Steel Blue, Forest Green, Alpine White, Gray, Graphite, Tan, Black









# **Top Choices**

**UF - BA Style - Chemsurf**<sup>™</sup> - 1-½" thick particleboard with Chemsurf<sup>™</sup> high-pressure chemical resistant laminate that offers limited chemical resistance yet meets the needs of most school science labs. Surrounded by premium quality black vinyl T-molding for edge protection and backed with a phenolic backer sheet to prevent moisture intrusion.

**UF - BE Style - EnduraEdge™** - extremely durable, specially formulated polyurethane/polyurea coated edge system which completely seals the table edge against liquid, chemical or bacterial intrusion. Chemsurf™ high-pressure laminate top surface and phenolic backer sheet.


**UF - EP Style - Solid Epoxy Resin -** 1" thick solid epoxy resin material is the ultimate in chemical resistance for the most demanding science labs and classrooms. Being impervious to all chemicals and liquids, it is used in professional labs and higher education classrooms.

**UF - PH Style - Solid Phenolic Resin -** ¾" thick solid phenolic resin top offering superior chemical resistance in a homogeneous material that stands up well to most caustic chemicals used in advanced science labs and classrooms.

UF - ST Style - Standard non-chemical resistant high-pressure laminate for regular classroom use.

# **Standard**





# **Options**







# The only thing budget about this science table is the price

When the look of hardwood is not required for your science or biology room, the high-strength steel Allied 8000 Series is an attractive, functional and cost effective alternative. Steel aprons and legs guarantee years of reliable service.

These frames can be ordered in a wide variety of sizes, and with two of our most popular top materials.

80-PH - ¾" thick solid phenolic resin - superior chemical resistance.

80-BA - Chemsurf™ high-pressure laminate - moderate chemical resistance.

Whether you prefer fixed height legs or the adjustable height option, your Allied Budget Science Tables will be the perfect fit for your lab furniture needs and limited resources.









# **Aprons**


Three-inch wide double flange, heavy gauge steel channel aprons. Corner connection is accomplished using extra heavy gauge steel corner brackets that also serve to secure the table legs using our trademark dual-bolt attachment system.

# Legs

Black square tubular 1-1/4" heavy-duty 16 gauge steel. Standard table height is 29-1/2". Table heights up to 35-3/4"utilizing our adjustable leg configuration are optionally available.

# **Standard Features**





# **Options**







# **Superior Quality - Durable and Eco-Friendly**

Allied solid parawood stools are constructed of the most eco-friendly, sustainable hardwood used in furniture construction. Parawood is in the same family of hardwoods as maple, yet because it grows much more quickly, and farmers must be constantly planting new trees to replace those that are harvested, it is considered a renewable resource that helps the environment in many ways. The 14" footprint on all stools provides exceptional stability, and our exclusive full-perimeter under-seat support means the stool will stand up to everyday use in any setting.





All stool seat, leg and horizontal support components have smooth, rounded edges for greater comfort and a finer furniture look and feel.





# BS500 Series Science/Biology Tables

BS-BK Series – Solid Hardwood Frame and Legs, 1-1/8" Thick Black Non-Chemical Resistant Top, 29.5" High

BS2448BK	24x48	75 lbs.	BS3060BK	30x60	110 lbs.
BS2454BK	24x54	85 lbs.	BS3072BK	30x72	120 lbs.
BS2460BK	24x60	90 lbs.	BS4260BK	42x60	140 lbs.
BS2472BK	24x72	105 lbs.	BS4272BK	42x72	170 lbs.

Other Heights are Optionally Available - Up-Charge

BS-BA Series - Solid Hardwood Frame and Legs, 1-1/2" Thick Black Chemsurf™ Chemical Resistant Top, 29.5" High

BS2448BA	24x48	75 lbs.	BS3060BA	30x60	110 lbs.
BS2454BA	24x54	85 lbs.	BS3072BA	30x72	120 lbs.
BS2460BA	24x60	90 lbs.	BS4260BA	42x60	140 lbs.
BS2472BA	24x72	105 lbs.	BS4272BA	42x72	170 lbs.

Other Heights are Optionally Available - Up-Charge

BS-PH - Solid Hardwood Frame and Legs, 3/4" Thick Solid Phenolic Black Chemical Resistant Top, 29" High

BS2448PH	24x48	85 lbs.	BS3060PH	30x60	135 lbs.
BS2454PH	24x54	100 lbs.	BS3072PH	30x72	150 lbs.
BS2460PH	24x60	110 lbs.	BS4260PH	42x60	175 lbs.
DO0 470 DU	0.4.70	400 !!	0.11	11.7.11	O 11

BS2472PH 24x72 130 lbs. Other Heights are Optionally Available – Up-Charge

BS-EP - Solid Hardwood Frame and Legs, 1" Thick Solid Epoxy Black Chemical Resistant top, 29.25" High

BS2448EP	24x48	140 lbs.	BS3060EP	30x60	185 lbs.
BS2454EP	24x54	160 lbs.	BS3072EP	30x72	210 lbs.
BS2460EP	24x60	170 lbs.	BS4260EP	42x60	275 lbs.

BS2472EP 24x72 180 lbs. Other Epoxy Colors Optionally Available – Up-Charge

Other Heights are Optionally Available – Up-Charge

BE-BA Series – Solid Hardwood Frame and Legs, with EnduraEdge™, 1-½" Thick Black Chemsurf™ Top, 29.5" High

BE2448BA 24x48 75 lbs. BE2454BA 24x54 85 lbs.

BE2460BA 24x60 90 lbs. Other Heights are Optionally Available – Up-Charge



# **UF Series** Science/Biology Tables

UF-BA Series – Welded Steel Frame, 1-%" Thick Black Chemsurf™ Chemical Resistant Top, Adjustable 21" to 37"

UF2448BAA	24x48	69 lbs.	UF3060BAA	30x60	108 lbs.
UF2454BAA	24x54	78 lbs.	UF3072BAA	30x72	129 lbs.
UF2460BAA	24x60	86 lbs.	UF4260BAA	42x60	151 lbs.
UF2472BAA	24x72	103 lbs.	Fixed	Height Availa	ble – No Up-Charge

UF-PH Series - Welded Steel Frame, 3/4" Thick Solid Phenolic Black Chemical Resistant Top, Adjustable 21" to 37"

UF2448PHA	24x48	79 lbs.	UF3060PHA	30x60	133 lbs.
UF2454PHA	24x54	93 lbs.	UF3072PHA	30x72	159 lbs.
UF2460PHA	24x60	106 lbs.	UF4260PHA	42x60	186 lbs.
UF2472PHA	24x72	128 lbs.	Fixed	Height Availa	ble - No Up-Charge

UF-BE Series - Welded Steel Frame, with EnduraEdge™, 1-%" Thick Black Chemsurf™ Top, Adjustable 21" to 37"

UF2448BAABE	24x48	69 lbs.	UF3060BAABE	30x60	108 lbs.
UF2454BAABE	24x54	78 lbs.	UF3072BAABE	30x72	129 lbs.
UF2460BAABE	24x60	86 lbs.	UF4260BAABE	42x60	151 lbs.
UF2472BAABE	24x72	103 lbs.	Fixed H	leight Availab	le - No Up-Charge





# Allied Budget Series Science Tables

### 8000 Series Budget Science - Steel Frame, 1-%" Thick Chemsurf™ Chemical Resistant Top, Adj. 23.5" to 33.5" or Fixed 29.5"

802448BABBV	24x48	70 lbs.	803060BABBV	30x60	95 lbs.
802454BABBV	24x54	75 lbs.	803072BABBV	30x72	110 lbs.
802460BABBV	24x60	80 lbs.	804260BABBV	42x60	140 lbs.
802472BABBV	24x72	95 lbs.	804272BABBV	42x72	160 lbs.

Adjustable Heights are Optionally Available, Up-Charge

# 80-PH Series - Steel Frame - 3/4" Solid Phenolic Black Chemical Resistant Top, Adjustable 23.5" to 33.5" or Fixed 29.5"

802448PHBB	24x48	85 lbs.	803060PHBB	30x60	120 lbs.
802454PHBB	24x54	90 lbs.	803072PHBB	30x72	140 lbs.
802460PHBB	24x60	100 lbs.	804260PHBB	42x60	175 lbs.
802472PHBB	24x72	125 lbs.	804272PHBB	42x72	185 lbs.

Adjustable Heights are Optionally Available, Up-Charge



# **STL Series**

**Solid Hardwood Stools** 

### STL Series - Solid Hardwood Stools, Natural Finish, with under-seat support rails for ultimate strength

STL18	18" High	11.5 lbs.	14" x 14" footprint	3/4" thick, 13-7/8" diameter	hardwood seat
STL24	24" High	12 lbs.	14" x 14" footprint	3/4" thick, 13-1/8" diameter	hardwood seat
STL30	30" High	14 lbs.	14" x 14" footprint	3/4" thick, 13-7/8" diameter	hardwood seat



Allied takes pride in manufacturing everything we sell at our facility in Jacksonville, Florida. This special capability allows us to offer you custom designed and built solutions for your unique classroom and lab situations. Our science tables and tops can be made in virtually any size and shape, with work-surface colors to match any room decor. When combined with our most sought after design and functionality characteristics, Allied tables are never a 'one-size-fits-all' choice.









Allied Plastics Co. Inc., headquartered in Jacksonville, Florida, manufactures tables, table tops and table legs for the school, office and food service industries. Since 1945, Allied has served these industries by providing a wide range of top-of-the-line, custom-crafted tables backed by superior customer service and on-time delivery. Today, we sell our products through a diverse, non-exclusive network of distributors throughout the United States and internationally. Allied's custom orders and ready-to-ship inventory include a full range of school activity tables (pre-K through adult) as well as library tables, science tables, art tables, folding tables, computer tables and workstations, food service tables, conference tables and training tables. And with Allied's full 30-year warranty\* on all products, you can be sure that Allied is the clear choice for your school, office and food service table needs.



Renewable Parawood Plantation

What is parawood? Allied is proud to exclusively use parawood, the most ecologically friendly and sustainable resource lumber used in today's furniture industry in all of its solid hardwood science tables. This hardwood (Hevea Brasiliensis) is a renewable resource that is grown on plantations employing a managed system that insures appropriate utilization both in the initial latex production cycle of the trees as well as the harvesting at maturity for hardwood production. This method ensures that the resource is used in all stages of its life cycle. Unlike other hardwoods like oak and maple that are cut down for the sole purpose of producing furniture, parawood is used only after it completes its latex producing cycle and dies. This managed approach has yielded a continuous supply of timber from plantations whose forestry programs date back to the 1800's. Allied remains an industry leader in natural resource preservation, since no old growth or tropical forests are being sacrificed for our furniture production.



What it means to be GreenSafeCertified™

Focusing on being green is a way of life. As individuals, we can all strive to use fewer and more sustainable resources, to use those resources efficiently, and to have as minimal a negative impact as we possibly can in our everyday lives. As a company, we can support the planet by concentrating on the same goals.

Being a responsible manufacturer starts with the materials employed. Every product displaying the GreenSafeCertifed<sup>TM</sup> emblem has been manufactured in an environmentally responsible manner of materials that have been independently certified as safe and healthy. To learn more about how Allied is protecting you and your children, see the complete GreenSafeCertified story at: http://www.greensafecertified.com



Allied Plastics Co., Inc. warrants for a period of 30 years\* to the original purchaser that every Allied product is free from defects in workmanship and material under normal use and service. All moving parts to include but not limited to glides, casters, hinges and revolving platforms, etc. are warranted for 5 years against defects in workmanship or manufacture under normal use and service. Allied's obligation under this warranty is limited to the replacement or repair, at Allied's option, completely without charge for material or labor, of any part found defective by Allied. Shipping charges remain the responsibility of the purchaser.

This warranty is in lieu of all other warranties expressed or implied, and any representations or promises inconsistent with or in addition to this warranty are unauthorized and shall not be binding upon Allied. In no event shall Allied be liable for any special or consequential damages, whether foreseeable or not.

This warranty shall be void if the product has been subjected to misuse or has been damaged by negligence or accident, or if it has been repaired or altered by other than authorized agents of Allied. \*Hardwood Stools carry a 5 Year Warranty.



Allied Plastics Company, Inc.
2001 Walnut Street
Jacksonville, Florida 32206
(800) 999-0386
(904) 353-4746 Fax
sales@alliedplasticsco.com
www.alliedplasticsco.com





# Premium quality and maximum versatility in one value packed table.

# **TOPS:**

**Laminate Top** - Long lasting, satin finish high pressure Fusion Maple laminate on 1-1/8" thick 45 lb. density particleboard, with laminate back sheet and matching wood grain safety vinyl T-molding.

**Hardwood** - Solid 1-3/4" thick hardwood with smooth, safety rounded corners and edges.

### **BASE:**

All solid 1-3/4" thick hardwood base with mortise and tenon extra heavy duty bolt reinforced joint connections offering unsurpassed security. Four adjustable glides provide secure and level stability.

#### **HEIGHT:**

30" Standard

26" Optional - add "26" to the end of the model number

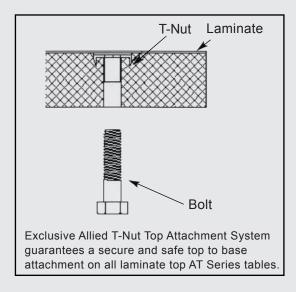
36" Optional - add "36" to the end of the model number

### SIZES:

AT3060FM	30" x 60"	with 1-1/4" laminated top
AT4260FM	42" x 60"	with 1-1/4" laminated top
AT4272FM	42" x 72"	with 1-1/4" laminated top
AT4260HM	42" x 60"	with 1-3/4" solid hardwood top
AT4272HM	42" x 72"	with 1-3/4" solid hardwood top













# Revolving Cooperative Work-Center Ideas in Motion

Each circle spins for hands-on teacher interaction in a small group

> **BR Series** BrainStorm™

New, innovative and interactive table for small group instruction with revolving dry-erase whiteboards

# PERFECT FOR GUIDED GROUPS — INSTANTLY ENGAGE, ENCOURAGE AND EVALUATE

### TOPS:

45 lb. density, 1-1/8" thick particleboard sealed with a laminate backer sheet for balanced construction. Long-life, high-pressure laminate surface, with built-in Lazy-Susan style, revolving dry-erase whiteboards. Black vinyl T-molding finishes the table edges to guarantee safety and durability.

#### LEGS:

Tubular steel construction with wire bracing for added support. Factory installed Quick Mount Plates make setup quick, easy and safe. Available in standard adjustable height range (20.5" to 29.5", suffix L2000-BKX) or low adjustable height range (15" to 24.5", suffix L2200-BKX).

#### SIZES:

BR472K 48" X 72" Kidney Shape – Three Student, One Teacher BrainStorm™ Clover Shape - Three Student, One Teacher BrainStorm™ BR48CL 48" X 48"













**Grey Nebula** 



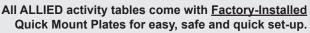
Blue

















P.O. Box 3125, Jacksonville, Florida 32206 / Phone (904) 359-0386 / Fax (904) 353-4746



# We've made a science out of building superior-quality tables

#### TOPS:

Standard with 1 1/4" solid resinized core and chemical resistant high pressure black formica laminate (suffix "BA"). Features include no-snag, wall-saving, high-impact black vinyl bumper molding

Also available in other popular solid top materials:

Solid 1" thick chemical resistant Epoxy Resin (suffix "EP") Solid 3/4" thick chemical resistant Phenolic – New, superior high tech replacement for epoxy coated welded fiber. This material will not chip, crack, or peel (suffix "PH")

### **APRONS:**

Constructed of 3/4" x 5" wide hardwood, factory assembled to table.

#### LEGS:

2-1/4" square solid hardwood which attaches sturdily into heavy steel corner brackets on apron with two heavy-duty hanger bolts. Floor-protecting black vinyl boots are standard.

### SHAPES AND SIZES:

)	IND SIZES.				
BS2448	24 x 48" Rectangle	BS3060	30 x 60" Rectangle	BS4260	42 x 60" Rectangle
BS2454	24 x 54" Rectangle	BS3072	30 x 72" Rectangle		
BS2460	24 x 60" Rectangle				

#### **OPTIONS:**

BS2472

Built-in black high impact plastic book compartments, as shown.

24 x 72" Rectangle





# **Style and Functionality in a Mobile Demonstration Cart**

# TOPS:

45 lb. density, 1-1/8" thick particleboard, sealed with a laminate backer sheet for balanced construction. Stain and scratch resistant black high-pressure laminate surfaces, and vinyl safety T-molding available with either Chemsurf ™ or plain black high-pressure laminate

### LEGS and FRAME:

Eco-friendly, sustainable and renewable parawoord (hardwood), coated in a clear non-toxic water based lacquer. Legs are  $2-\frac{1}{4}$ " by  $2-\frac{1}{4}$ " with eased edges for safety. Legs are attached by two (2)  $\frac{1}{16}$ " pre-installed hanger bolts on each leg for superior strength and years of wobble free performance. Aprons are 5" x  $\frac{3}{4}$ ". Leg braces are 3" x  $\frac{3}{4}$ ". Mobility is provided by 3" hard rubber locking swivel casters.

### **OPTIONAL SHELF:**

45 lbs. density, ¾" thick particleboard, sealed with a backer sheet and black vinyl T-molding for a finished appearance and safety.

# Shapes and Sizes:

MODEL NO.	SIZE	LAMINATE	SHELF
BS2436BACRT	24" X 36" X 31"	BLACK CHEMSURF ™	NO
BS2436BACRTS	24" X 36" X 31"	BLACK CHEMSURF ™	YES
BS2436BKCRT	24" X 36" X 31"	BLACK NON-CHEMICAL RESISTANT	NO
BS2436BKCRTS	24" X 36" X 31"	BLACK NON-CHEMICAL RESISTANT	YES

# Optional:











# **VERSATILITY IS OUR PRIMARY CONCERN**

#### TOPS:

45 lb density particleboard sealed with a laminate backer sheet for balanced construction. Long-life high pressure laminate surface --available in choice of RD-Red, YL-Yellow, WH-White, BL-Blue or GR-Green --is complimented by protective, black vinyl T-molding. All tables 72" or longer are equipped with stabilizing factory-installed steel stretchers.

#### LEGS:

Tapered tubular steel, available in fixed 29" high (suffix "L-1500"), standard adjustable 21" - 29" high (suffix "L-2000"), and low range adjustable 15" - 24" high (suffix "L-2200") in chrome or black (adjustable leg inserts in chrome only). Factory-installed quick mounts facilitate secure and easy leg mounting.



Quick Mount

#### SHAPES AND SIZES:

SIN II ES / II ID SIZES.						Quien mount			
Model N	o.Top Size	Shape	Model No.	Top Size	Shape	Model No	o. Top Size	Shape	
F52436	24" x 36"	Rectangular	F53636	36" x 36"	Square	F524TP	24" x 24" x 48'	Trapezoid	
F52448	24" x 48"	Rectangular	F54242	42" x 42"	Square	F530TP	30" x 30" x 60"	' Trapezoid	
F52460	24" x 60"	Rectangular	F54848	48" x 48"	Square	F540TP	40" x 40" x 80"	' Trapezoid	
F53048	30" x 48"	Rectangular	F536CR	36" diameter	Circle	F548TP	48" x 48" x 96"	' Trapezoid	
F53060	30" x 60"	Rectangular	F542CR	42" diameter	Circle	F5472K	48" x 72"	Kidney	
F53072	30" x 72"	Rectangular	F548CR	48" diameter	Circle	F5496K	48" x 96"	Kidney	
F53660	36" x 60"	Rectangular	F560CR	60" diameter	Circle	F5666H	60" x 66"	Horseshoe	
F53672	36" x 72"	Rectangular	F548HR	24" x 48"	Half Round	F548CL	48"	Clover	
			F548HX	48"	Hexagon	F560FL	60"	Flower	
			F548OT	48"	Octagon				

#### OPTIONS:

Book boxes, tote tray runners, chrome-plated fixed height legs, chrome-plated adjustable height legs, pedestal legs and enameled adjustable height legs (see separate catalog sheet for details). Special colors and patterns available upon request.

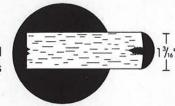




# Heavy-duty construction and versatility invite continuous use

# TOPS:

45 lb density particleboard sealed with a laminate backer sheet for balanced construction. Long-life high pressure laminate surface --available in Walnut, Teak, Birch, Light Oak and Grev Nebula--is complimented by protective, color-coordinated vinyl T-molding. All tables 72" or longer are equipped with stabilizing factory-installed steel stretchers.



### LEGS:

Tapered tubular steel, available in fixed 29"H (suffix "L-1500"), standard adjustable 21" - 29"H (suffix "L-2000), and low range adjustable 15" - 24"H (suffix "L-2200") in chrome, black, brown or beige (adjustable leg inserts in chrome only). Factory-installed quick mounts facilitate secure and easy leg mounting.

# SHAPES AND SIZES:

36 x 72" Rectangular

36 x 96" Rectangular

)	HAD SIZES.				
F52436	24 x 36" Rectangular	F53636	36" Square	F548OT	48" Octagon
F52448	24 x 48" Rectangular	F54242	42" Square	F524TP	24 x 24 x 48" Trapezoid
F52460	24 x 60" Rectangular	F54848	48" Square	F530TP	30 x 30 x 60" Trapezoid
F53048	30 x 48" Rectangular	F536CR	36" Circle	F5472K	48 x 72" Kidney
	30 x 60" Rectangular	F542CR	42" Circle	F5496K	48 x 96" Kidney
F53072	30 x 72" Rectangular	F548CR	48" Circle	F5666H	60 x 66" Horseshoe
F53096	30 x 96" Rectangular	F560CR	60" Circle		
F53660	36 x 60" Rectangular	F548HR	24 x 48" Half Round		

48" Hexagon

48" Clover

48" Flower

#### **OPTIONS:**

F53672

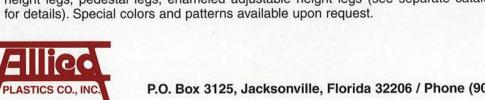
F53696

Book boxes, tote tray runners, chrome-plated fixed height legs, chrome-plated adjustable height legs, pedestal legs, enameled adjustable height legs (see separate catalog sheet

F548HX

F548CL

F560FL



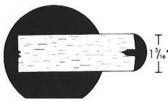




# Expertly manufactured... plus an added touch of modern styling

# TOPS:

45 lb. density resinized-core particle board, sealed with a laminate backer sheet for balanced construction. Decorative, Grey high pressure laminate surfaces are complimented by spot-nailed vinyl T-molding in your choice of Red (suffix "RD"). Yellow (suffix "YL"), Blue (suffix "BL"), Teal (suffix "TE") or Burgundy (suffix "BU")



### LEGS:

Fully adjustable tapered chrome-plated steel tubing, available in standard 21"-29" H (suffix "L-2000") and low range 15"-24" (suffix "L-2200"), with enameled upper sections corresponding to color of T-moulding. Factory-installed quick mounts facilitate secure and easy leg mounting.

### SHAPES AND SIZES:

36 x 72" Rectangular

F61832	18 x 32" Rectangular	F63636	36" Square	F648OT	48" Octagon
F62436	24 x 36* Rectangular	F64242	42" Square	F624TP	24 x 24 x 48" Trapezoid
F62448	24 x 48" Rectangular	F64848	48" Square	F630TP	30 x 30 x 60" Trapezoid
F62460	24 x 60" Rectangular	F636CR	36" Circle	F6472K	48 x 72" Kidney
F63048	30 x 48" Rectangular	F642CR	42" Circle	F6496K	48 x 96" Kidney
F63060	30 x 60" Rectangular	F648CR	48" Circle	F6666H	60 x 66" Horseshoe
F63072	30 x 72" Rectangular	F660CR	60" Circle		
F63660	36 x 60" Rectangular	F648HR	24 x 48" Half Round		

#### **OPTIONS:**

F63672

Book boxes, tote tray runners, chrome-plated fixed height legs, chrome-plated adjustable height legs, pedestal legs and enameled adjustable height legs (see separate catalog sheet for details).






# Space-efficient desks that create positive learning environments

# TOPS:

Spacious 24 x 48 x 1-1/8" particleboard top protected by long-life high-pressure laminate surface, and color-coordinated vinyl T-molding. Choose from Walnut, Teak, and Gray Nebula



### LEGS:

Round-tube chrome-plated steel legs adjust from 20-1/2" to 29-1/2" to accommodate virtually any grade level or student size. Cantilever design allows students to pull chairs in close to top for maximum working comfort.


#### **BOOK BOX:**

Spacious 10" x 16" x 17" storage area features a full-width shelf at mid-height, giving each student their own ample space for book and supplies. Stabilizing welded solid steel construction with decorative painted enamel surface available in Navy, Black, or Red.

#### SIZE:

F72448 24" x 48" Rectangular

# **Book Box Colors**



# **Laminate Top Colors**







# Lets you provide student/employee education any time or place

# **TOPS**

3/4" thick particleboard features sealed and laminated backer sheet for balanced construction plus protective black vinyl T-molding. Long-life high pressure laminate surface -- available in Teak and Walnut -- resists stains and scratches. Welded steel apron provides additional support and rigidity.



#### **MODESTY PANEL:**

Locks securely in the up and down position; folds flat for space-efficient storage. Both sides are finished with Teak or Walnut high pressure laminate to match table top.

#### LEGS:

Exceptionally stable 29" H square tubular steel H-style legs with durable black enamel finish. Reliable spring-loaded pin lock secures table in open position; Legs fold flat against table top for fast and easy storage. Floor-protecting plastic glides are standard.



#### SIZES

**F92460** 24" x 60" Top with 12" x 60" Modesty Panel (seats 2) **F92490** 24" x 90" Top with 12" x 90" Modesty Panel (seats 3)













# **Features**

# Quickmount:

The quickmount bracket is attached at the factory to facilitate easy leg mounting at point of use. Simply insert the top plate into the bracket; it secures with only a single screw.



# Options

# Legs:

**Adjustable Height Logs:** Positive locking and tamper proof, the adjustment mechanism Is a simple set screw that inserts Into predrilled holes at one inch intervals.

Standard adjustment: 21" - 29" Low range adjustment: 15" - 24"

The tapered steel tube insert telescopes within the top mount which is welded to a triangular top plate for maximum stabillty. A hairpin brace reinforcement is welded from the tube to the top plate for added stability. Rubber cushioned, plated steel, self-leveling glides compensate for uneven floors. Top mount is available in chrome, or black enamel finish. (The insert is available in chrome only).

**Fixed Height Legs:** Your choice of 18 gauge tapered steel, round or square tubing welded to a triangular top plate. A hairpin brace reinforcement is welded from the tube to the top plate for added stability. The leg is equipped with rubber cushioned, plated steel self-leveling glides to compensate for uneven floors. The fixed heights range from 21" through 29". Available in all chrome, or black enamel finish.

**Adjustable Pedestal Legs:** Distinctively-styled, rugged steel legs adjust securely from 22"-30". Full-width stretcher bar adds stability to all size tables. Rubber cushioned, plated steel, self-leveling glides compensate for uneven floors. Upper section is black enamel; lower insert section has chrome-plated finish.

# **Book Boxes:**

These rugged steel, black book boxes are available with one or two compartments to satisfy your specific needs.

Single Book Box size: 14"W x 12"D x 4 1/2"H

Double Book Box size: 25"W x 12"D x 4 1/2"H









# Fun, exciting shapes and colors for the early learning classroom

### **TOPS**

Decorative high-pressure laminate surfaces in fun, bright FruiTable™ colors with matching safety T-mold edges and color coordinated upper legs. 45lb density, 1-1/8" thick particleboard, sealed with a laminate backer sheet for balanced construction.

## **LEGS**

Tapered tubular steel, available in low range adjustable from 15" to 24.5" (suffix "L2200") or standard range, adjustable from 20.5" to 29.5" (suffix "L2000"). Both ranges come with color matching upper legs and chrome lower leg inserts.



Factory Installed Quick Mount Plates make set-up fast and easy.

# **SHAPES AND SIZES**

Model No.	Approx. Size	Shape	Color	Seats	
F6372BANANA	30" x 72"	Banana	Yellow	6	AeCerro
F6360PEAR	36" x 60"	Pear	Teal	8	
F648APPLE	48" x 48"	Apple	Burgundy	8	Q P
F6472GRAPE	48" x 72"	Grapes	Purple	9	State Certified C
F6460GRAPE	42" x 60"	Grapes	Purple	7	
F660TOMATO	60" x 60"	Tomato	Red	9	200
F642TOMATO	42" x 42"	Tomato	Red	6	year
Apple	Banana	Grapes	Pear	Tom	ato





# Perfect for libraries, break rooms, cafeterias, guidance rooms and study areas

### TOPS:

45 lb. density, 1-1/8" thick particleboard sealed with a laminate backer sheet for balanced construction. Long-life high-pressure laminate surface, screen-printed with chess, checkers and backgammon game boards. Black vinyl T-molding finishes the table edges for safety and durability. Top measures 36" x 36".

### **COLUMNS:**

3" diameter steel columns, with 10"x10" square 11 gauge heavy-duty top mounting plate. An extra-heavy 3/4" diameter mounting bolt is securely welded to the bottom of the column for easy assembly to the base. Available in chrome or black.

Column heights available:

29" standard height

33-3/4" wheelchair accessible height (optional)

41" – stand-up height (optional)

# **BASES**:

30" base spread – heavy-duty cast iron construction, with adjustable leveling glides. Available in chrome or black.

**4-LEG Budget Version** is optionally available. Black uppers, chrome lowers, height adjustable from 20.5" to 29.5"

MODEL: SIZE:

**503636GB** 36" x 36" Square, Center Column version

**F53636GB** 36" x 36" Square, 4-LEG version







# Ideal, flexible stool seating for science labs, art rooms and classrooms.

Allied solid parawood stools are constructed of the most eco-friendly, sustainable hardwood used in furniture construction. Parawood is in the same family of hardwoods as maple, yet because it grows much more quickly, and farmers must be constantly planting new trees to replace those that are harvested, it is considered a renewable resource that helps the environment in many ways.

SEATS: Solid hardwood - 13-7/8" diameter, 3/4" thick, with smooth bull-nose edges for comfort

**LEGS:** Solid hardwood - 1-1/4" x 1-1/4" square, with smooth rounded corners for safety. **Horizontal Supports:** Solid hardwood - 1-1/2" x 3/4", with smooth rounded corners

**Footprint:** 14" x 14" - providing exceptional strength, stability and safety

### SIZES:

Model No.	Approx. Size	Color	
STL18	18" Seat Height	Natural	
STL24	24" Seat Height	Natural	
STL30	30" Seat Height	Natural	





# Distinctive, structurally superior solid steel framed utility tables

#### TOPS:

Heavy 45 lb. 1-1/4" thick, high density particleboard covered in a high pressure, scratch resistant laminate, with a backer sheet for balanced construction and durability. Standard colors are: Grey Nebula top, with Navy vinyl T-molding, matching navy frame and legs or Light Oak top with Black T-molding, matching black frame and legs. Special colors are available upon request.

# **HEIGHT:**

Adjustability range is 24" to 34" in one inch increments. Four adjustable glides are standard.

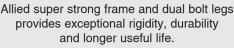
#### **OPTIONS:**

29" Fixed Table Height – Must specify fixed height on purchase order. Four adjustable glides are standard.

### **SIZES:**

K52448	24" x 48"
K53048	30" x 48"
K53060	30" x 60"
K53072	30" x 72"
K53672	36" x 72"
K548CR	48" Circle











# Solidly built... these heavy-duty tables really make the grade!

#### TOPS:

<sup>3</sup>/<sub>4</sub>" high pressure laminated plywood top with backer sheet for balanced construction plus lacquered, sanded, snag-free bullnose edges -- available in Light Oak and Walnut -- resists stains and scratches.



#### **APRONS:**

Factory attached <sup>3</sup>/<sub>4</sub>" x 3" wide solid hardwood in Natural or Walnut finish to complement laminate top.

#### LEGS:

29" H x 1<sup>3</sup>/<sub>4</sub>" square solid hardwood -- finished in Natural or Walnut to match laminate table top and apron -- attach securely into heavy steel corner brackets on apron with two heavy-duty hanger bolts. Floor-protecting plastic glides are standard.

#### **SHAPES AND SIZES:**

LB48CR 48" Round

LB2048	20 x 48" Rectangular	LB2424	24 x 24" Square	LB3048	30 x 48" Rectangular
LB2060	20 x 60" Rectangular	LB2436	24 x 36" Rectangular	LB3060	30 x 60" Rectangular
LB36CR	36" Round	LB2448	24 x 48" Rectangular	LB3072	30 x 72" Rectangular
I BASCD	42" Dound				

## **OPTIONS:**

Other heights available from 21 - 29" in one inch increments (please specify).













Innovative, interactive table for small and large groups.

Promotes creativity, mental and physical engagement, and peer editing skills.

### SPARK CREATIVITY IN COOPERATIVE GROUPS - INSTANTLY EVALUATE, ENGAGE AND ENCOURAGE

**TOPS:** 45 lb. density, 1-1/8" thick particleboard sealed with a laminate backer sheet for balanced construction. Long-life, high-pressure laminate surface with gloss white, dry-erase finish. Black vinyl T-molding finishes the table edges to guarantee safety and durability.

LEGS: Tubular steel construction with wire bracing for added support. Factory installed Quick Mount Plates make set-up quick, easy and safe. Available in standard adjustable height range 20.5" to 29.5", (suffix L2000-BKX) or low adjustable range 15" to 24.5", (suffix L2200-BKX)

### SIZES:

M542CR

M52436	24" X 36"	Rectangle	M548OT	48" X 48"	Octagon
M52448	24" X 48"	Rectangle	M5372K	36" X 72"	Kidney
M52460	24" X 60"	Rectangle	M5472K	48" X 72"	Kidney
M53060	30" X 60"	Rectangle	M53636	36" X 36"	Square
M53072	30" X 72"	Rectangle	M54242	42" X 42"	Square
M53660	36" X 60"	Rectangle	M54848	48" X 48"	Square
M53672	36" X 72"	Rectangle	M548HR	24" X 48"	Half Round
M54260	42" X 60"	Rectangle	M524TP	24" X 24" X 48"	Trapezoid
M536CR	36"	Circle	M530TP	30" X 30" X 60"	Trapezoid
M542CR	42"	Circle	M548HX	48" X 48"	Hexagon

Circle





48"

All Allied activity
tables come with Factory
Installed Quick Mount
Plates for easy, safe and quick
set-up.












# A wide variety of shapes and sizes to meet your specific needs

# TOPS:

Selected veneer plywood sealed with a laminate backer sheet for balanced construction. Decorative high pressure laminate surfaces are available in your choice of Walnut, Teak, Birch and Light Oak. Edges are bullnose, finely sanded, sealed and hot clear-lacquer finished (matching walnut stained edges are optional with walnut surface).



### LEGS:

Tapered tubular steel, available in fixed 29"H (suffix "L-1500"), standard adjustable 21"-29"H (suffix "L-2000"), and low range adjustable 15" - 24"H (suffix "L-2200") in chrome, black, brown or beige (adjustable leg inserts in chrome only). Factory-installed quick mounts facilitate secure and easy leg mounting.

P548HR 24 X 48" Half Round

### SHAPES AND SIZES:

42 X 60" Rectangular

31 1/ 11 L3 /	NAD SIZES.			
P52436	24 X 36" Rectangular	P53636 36" Square	P5480T	48" Octagon
P52448	24 X 48" Rectangular	P54242 42" Square	P524TP	24 X 24 X 48" Trapezoid
P52460	24 X 60" Rectangular	P54848 48" Square	P530TP	30 X 30 X 60" Trapezoid
P52472	24 X 72" Rectangular	P536CR 36" Circle	P5472K	48 X 72" Kidney
P53048	30 X48" Rectangular	P542CR 42" Circle		
P53060	30 X 60" Rectangular	P548CR 48" Circle		
P53072	30 X 72" Rectangular	P548CR 60" Circle		

#### **OPTIONS:**

P54260

Book boxes, tote tray runners, chrome-plated fixed height legs, chrome-plated adjustable height legs, pedestal legs and enameled adjustable height legs (see separate catalog sheet for details). Special colors and patterns available upon request.







**Quiet Concentration** 

Fewer Distractions

Peaceful Environment

**SC Series Study Carrels** 

Reduce distractions and provide a perfect atmosphere for private study and learning. Excellent in testing centers and concentrated writing skills areas.

#### TOPS:

45 lb. density, 1-1/8" thick particleboard sealed with a laminate backer sheet for balanced construction. Long-life, highpressure laminate work-surface. Black vinyl T-molding finishes the table edges to guarantee safety and durability.

### **ENCLOSURE:**

45 lb. density, 3/4" thick particleboard sealed on both sides by long-life, high-pressure laminate. Black vinyl T-molding finishes all exposed edges. Upper shelf dimension is 8" deep by 36" wide. One grommet hole is standard. Inside color of the enclosure is white.

## LEGS:

Tubular steel construction with wire bracing for added support. Factory installed Quick Mount Plates make set-up quick, easy, and safe. Available in standard adjustable height range (20.5" to 29.5", suffix L2000-BKX) or low adjustable range (15" to 24.5", suffix L2200=BKX)

# **OPTIONS:**

Pedestal style T-legs Power strips Fluorescent light strip

SIZES:

SC2436 24" x 36"



All ALLIED study carrels come with Factory-Installed Quick Mount Plates for easy, safe and quick set-up.



Walnut



**Light Oak** 









# These tables have value and versatility you can easily adjust to!

TOPS: 47 lb. density, 1-1/6" thick particleboard, sealed with a laminate backer sheet for balanced construction. Long life high-pressure laminate surface. Available in Walnut, Teak, Light Oak, Fusion Maple, Grey Nebula, Blue, Red, Green, Yellow and White.

Solid steel adjustable legs adjust in 1" increments from 22.75" to 30.75" for maximum flexibility. Dual-bolt machine screw locking device assures secure adjustment. Black enameled upper portion and chrome lower section gives a sleek modern, finer furniture look. Full length stretcher ties the legs together directly under the table top to add strength and prevent warping. Adjustable

leveling glides allow for easy on-site leveling on any flooring.

# Shapes and Sizes:

MODEL NO.		MODEL NO.		High-pressure Laminate
T52036	20" x 36" Rectangular	T53060	30" x 60" Rectangular	
T52448	24" x 48" Rectangular	T53072	30" x 72" Rectangular	13/16
T530TP	30" x 30" x 30" Trapazoid	T53672	36" x 72" Rectangular	

# Options:







### Laminate Colors:









Laminate Backing Sheet





W5 Series Budget Computer Tables

# High quality, low cost computer tables for any classroom

**TOPS:** 45 lb. density, 1-1/8" thick particleboard, sealed with a laminate backer sheet for balanced construction. Decorative,

stain and scratch resistant high-pressure laminate surfaces in 10 popular laminate colors, with two distinctive leg

styles. Black T-molding on all sizes and shapes.

**LEGS: LP45:** A finer furniture look, with exceptional strength and security. Our trademark dual-bolt construction technique guarantees

a tight and wobble free attachment. Black upper with chrome lowers, with adjustable nylon base glides.

LEGS: L2000BKX: Strong and dependable tapered heavy gauge tubular steel, standard range, adjustable from 20.5" to 29.5". Black

upper legs and chrome lower leg inserts.

WIRE Steel wire management panel, measuring 7" high by 3" deep provide adequate storage space for all cables and

MANAGEMENT: power cords.

#### T-PEDESTAL ADJUSTABLE LEG

Model Number	Size	Height
W52436/LP45	24" x 36"	22.75" to 30.75"
W52448/LP45	24" x 48"	22.75" to 30.75"
W52460/LP45	24" x 60"	22.75" to 30.75"
W53048/LP45	30" x 48"	22.75" to 30.75"
W53060/LP45	30" x 60"	22.75" to 30.75"
W53072/LP45	30" x 72"	22.75" to 30.75"

### FOUR ROUND ADJUSTABLE LEGS

Model Number	Size	Height
W52436/L2000BKX	24" x 36"	20.5" to 29.5"
W52448/L2000BKX	24" x 48"	20.5" to 29.5"
W52460/L2000BKX	24" x 60"	20.5" to 29.5"
W53048/L2000BKX	30" x 48"	20.5" to 29.5"
W53060/L2000BKX	30" x 60"	20.5" to 29.5"
W53072/L2000BKX	30" x 72"	20.5" to 29.5"

### Options:





























